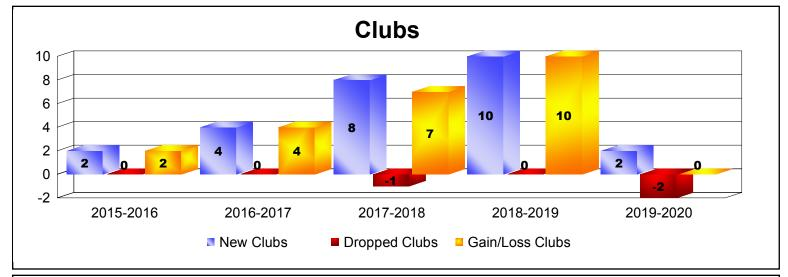
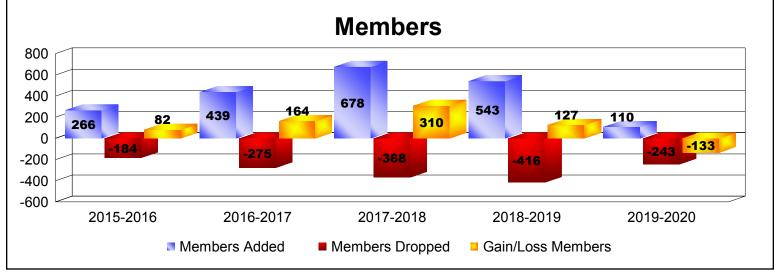
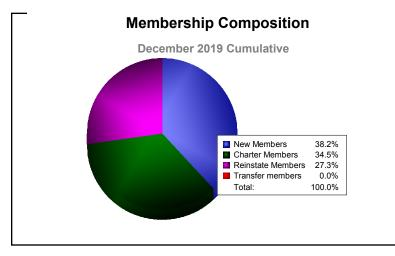
District S 2

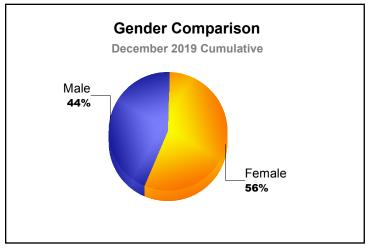
As of December 2019 Cumulative

Year	New Clubs	Dropped Clubs	Gain/ Loss Clubs	New Members	Charter Members	Reinstate Members	Transfer Members	Total Member Added	Total Members Dropped	Gain/ Loss Members
2015-2016	2	0	2	194	45	19	8	266	-184	82
2016-2017	4	0	4	236	129	73	1	439	-275	164
2017-2018	8	-1	7	441	208	19	10	678	-368	310
2018-2019	10	0	10	194	315	32	2	543	-416	127
2019-2020	2	-2	0	42	38	30	0	110	-243	-133
Average	5	-1	5	221	147	35	4	407	-297	110









MBR0065 Page 1 of 1 1/6/2020 4:35:57AM